
M moss & co

Property Code: HUYG0 Property Location: WIMBLEDON SW19



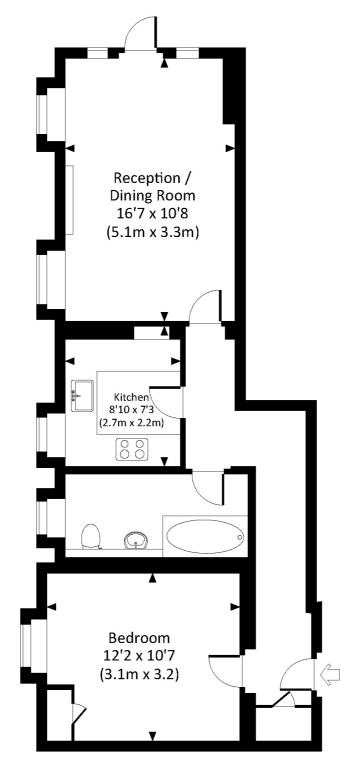


Property Type:	Flat/Apartment
Bedrooms:	1
Summary:	Fantastic one bed apartment in an ideal location on Wimbledon Hill close to the village and town centre. New bathroom, allocated off street parking, upgraded kitchen and well presented throughout.
Description:	Fantastic one bed apartment near the village with a large living area and lots of storage space. Fitted kitchen, new bathroom with bath and shower. Off street parking. Would suit a couple or a single professional.
Date Available:	Available Now
Rent (PCM):	£1,850
212 C	Available Now £1,850 opse Hill Wimbledon SW20 0SP tel: 020 8946 7661 info@mosswimbledon UNDER

EMERSON COURT, SW19

Approx. gross internal area 587 Sq.Ft. / 54.5 Sq.M.





LOWER GROUND FLOOR



All measurements have been made in accordance with RICS Code of Measuring Practice which are approximate only and only for Illustrative purposes. For the avoidance of doubt, Dowling Jones Design shall not be liable for any reliance on these measurements. © 2016 www.dowling.ones.com (20 7 FDI 993)

M moss & co

Energy Performance Certificate

HM Government

Flat 33 Emerson Court, Wimbledon Hill Road, LONDON, SW19 7PQ

Dwelling type:	Gro	ound-floor flat
Date of assessment:	06	December 2
Date of certificate:	06	December 2

Reference number: Type of assessment: Total floor area:

0268-9961-6202-7188-2994 RdSAP, existing dwelling 46 m²

Use this document to:

Compare current ratings of properties to see which properties are more energy efficient

2018

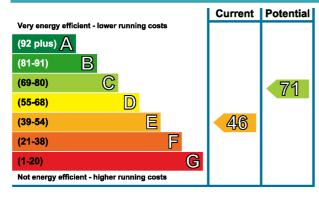
2018

• Find out how you can save energy and money by installing improvement measures

Estimated energy costs	£ 2,781			
Over 3 years you could s	£ 1,371			
Estimated energy costs of this home				
	Current costs	Potential costs	Potential future savings	
Lighting	£ 147 over 3 years	£ 147 over 3 years		
Heating	£ 2,328 over 3 years	£ 957 over 3 years	You could	
Hot Water	£ 306 over 3 years	£ 306 over 3 years	save £ 1,371	
Totals	£ 2,781	£ 1,410	over 3 years	

These figures show how much the average household would spend in this property for heating, lighting and hot water and is not based on energy used by individual households. This excludes energy use for running appliances like TVs, computers and cookers, and electricity generated by microgeneration.

Energy Efficiency Rating



The graph shows the current energy efficiency of your home.

The higher the rating the lower your fuel bills are likely to be.

The potential rating shows the effect of undertaking the recommendations on page 3.

The average energy efficiency rating for a dwelling in England and Wales is band D (rating 60).

The EPC rating shown here is based on standard assumptions about occupancy and energy use and may not reflect how energy is consumed by individual occupants.

Top actions you can take to save money and make your home more efficient

Recommended measures	Indicative cost	Typical savings over 3 years
1 Internal or external wall insulation	£4,000 - £14,000	£ 957
2 Floor insulation (solid floor)	£4,000 - £6,000	£ 414

To find out more about the recommended measures and other actions you could take today to save money, visit www.gov.uk/energy-grants-calculator or call **0300 123 1234** (standard national rate). The Green Deal may enable you to make your home warmer and cheaper to run.

Flat 33 Emerson Court, Wimbledon Hill Road, LONDON, SW19 7PQ 06 December 2018 RRN: 0268-9961-6202-7188-2994

Energy Performance Certificate

Summary of this home's energy performance related features

Element	Description	Energy Efficiency	
Walls	Solid brick, as built, no insulation (assumed)	$\bigstar\bigstar \bigstar \bigstar \bigstar$	
Roof	(another dwelling above)	-	
Floor	Solid, no insulation (assumed)	-	
Windows	Fully double glazed	★★★☆☆	
Main heating	Electric storage heaters	★★★☆☆	
Main heating controls	Controls for high heat retention storage heaters	★★★★ ☆	
Secondary heating	Room heaters, electric	_	
Hot water	Community scheme	★★★★☆	
Lighting	Low energy lighting in 78% of fixed outlets	****	

Current primary energy use per square metre of floor area: 634 kWh/m² per year

The assessment does not take into consideration the physical condition of any element. 'Assumed' means that the insulation could not be inspected and an assumption has been made in the methodology based on age and type of construction.

Low and zero carbon energy sources

Low and zero carbon energy sources are sources of energy that release either very little or no carbon dioxide into the atmosphere when they are used. Installing these sources may help reduce energy bills as well as cutting carbon. There are none provided for this home.

Your home's heat demand

For most homes, the vast majority of energy costs derive from heating the home. Where applicable, this table shows the energy that could be saved in this property by insulating the loft and walls, based on typical energy use (shown within brackets as it is a reduction in energy use).

Heat demand	Existing dwelling	Impact of loft insulation	Impact of cavity wall insulation	Impact of solid wall insulation
Space heating (kWh per year)	8,247	N/A	N/A	(3,628)
Water heating (kWh per year)	1,841			

You could receive Renewable Heat Incentive (RHI) payments and help reduce carbon emissions by replacing your existing heating system with one that generates renewable heat, subject to meeting minimum energy efficiency requirements. The estimated energy required for space and water heating will form the basis of the payments. For more information, search for the domestic RHI on the www.gov.uk website.

Flat 33 Emerson Court, Wimbledon Hill Road, LONDON, SW19 7PQ 06 December 2018 RRN: 0268-9961-6202-7188-2994

Energy Performance Certificate

Recommendations

The measures below will improve the energy performance of your dwelling. The performance ratings after improvements listed below are cumulative; that is, they assume the improvements have been installed in the order that they appear in the table. Further information about the recommended measures and other simple actions you could take today to save money is available at www.gov.uk/energy-grants-calculator. Before installing measures, you should make sure you have secured the appropriate permissions, where necessary. Such permissions might include permission from your landlord (if you are a tenant) or approval under Building Regulations for certain types of work.

Recommended measures	Indicative cost	Typical savings per year	Rating after improvement
Internal or external wall insulation	£4,000 - £14,000	£ 319	<mark>063</mark>
Floor insulation (solid floor)	£4,000 - £6,000	£ 138	C71

Opportunity to benefit from a Green Deal on this property

Green Deal Finance allows you to pay for some of the cost of your improvements in instalments under a Green Deal Plan (note that this is a credit agreement, but with instalments being added to the electricity bill for the property). The availability of a Green Deal Plan will depend upon your financial circumstances. There is a limit to how much Green Deal Finance can be used, which is determined by how much energy the improvements are estimated to save for a 'typical household'.

You may be able to obtain support towards repairs or replacements of heating systems and/or basic insulation measures, if you are in receipt of qualifying benefits or tax credits. To learn more about this scheme and the rules about eligibility, call the Energy Saving Advice Service on **0300 123 1234** for England and Wales.

Flat 33 Emerson Court, Wimbledon Hill Road, LONDON, SW19 7PQ 06 December 2018 RRN: 0268-9961-6202-7188-2994

Energy Performance Certificate

About this document and the data in it

This document has been produced following an energy assessment undertaken by a qualified Energy Assessor, accredited by Stroma Certification. You can obtain contact details of the Accreditation Scheme at www.stroma.com.

A copy of this certificate has been lodged on a national register as a requirement under the Energy Performance of Buildings Regulations 2012 as amended. It will be made available via the online search function at www.epcregister.com. The certificate (including the building address) and other data about the building collected during the energy assessment but not shown on the certificate, for instance heating system data, will be made publicly available at www.opendatacommunities.org.

This certificate and other data about the building may be shared with other bodies (including government departments and enforcement agencies) for research, statistical and enforcement purposes. Any personal data it contains will be processed in accordance with the General Data Protection Regulation and all applicable laws and regulations relating to the processing of personal data and privacy. For further information about this and how data about the property are used, please visit www.epcregister.com. To opt out of having information about your building made publicly available, please visit www.epcregister.com/optout.

Assessor's accreditation number:	STRO016399
Assessor's name:	Brian Hailey
Phone number:	07905840467
E-mail address:	brian.hailey@hotmail.co.uk
Related party disclosure:	No related party

There is more information in the guidance document *Energy Performance Certificates for the marketing, sale and let of dwellings* available on the Government website at:

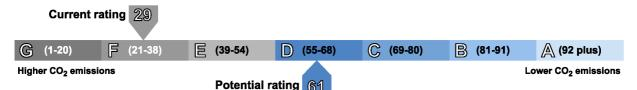
www.gov.uk/government/collections/energy-performance-certificates. It explains the content and use of this document, advises on how to identify the authenticity of a certificate and how to make a complaint.

About the impact of buildings on the environment

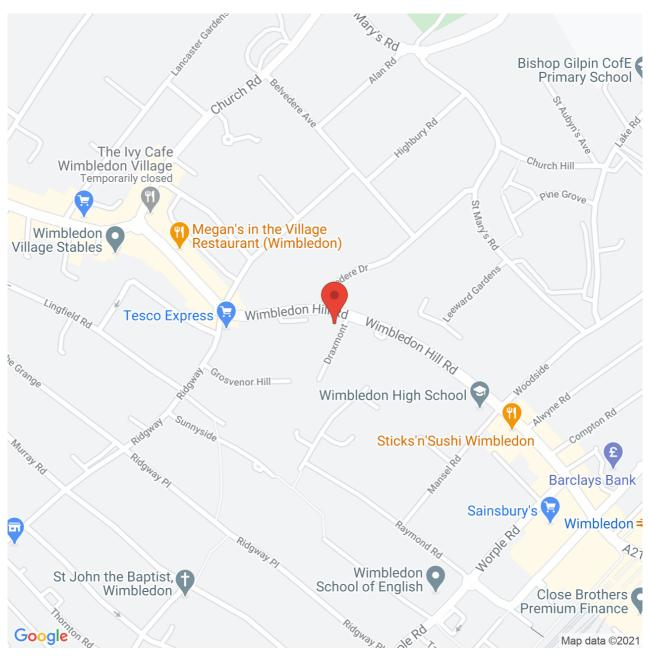
One of the biggest contributors to global warming is carbon dioxide. The energy we use for heating, lighting and power in homes produces over a quarter of the UK's carbon dioxide emissions.

The average household causes about 6 tonnes of carbon dioxide every year. Based on this assessment, your home currently produces approximately 5.0 tonnes of carbon dioxide every year. Adopting the recommendations in this report can reduce emissions and protect the environment. If you were to install these recommendations you could reduce this amount by 2.7 tonnes per year. You could reduce emissions even more by switching to renewable energy sources.

The environmental impact rating is a measure of a home's impact on the environment in terms of carbon dioxide (CO_2) emissions based on standardised assumptions about occupancy and energy use. The higher the rating the less impact it has on the environment.



moss & co



Map supplied by Google Maps. To open map in your browser please click here.